# Molteni & C

## FULHAM — RODOLFO DORDONI 2015

**1**-4



Fulham Road, in the heart of the City of London, gives its name to the bed that the Milanese designer has created for a comfortable and regenerating night's sleep. The wooden base, available in a range of colours to match any bedroom décor, makes the bed the protagonist of itself. The wrap-around textile or leather headboard provides a cosy and relaxing niche in which to rest, read or watch television. A bench to be placed at the foot of the bed completes the project.

In case of customer slatted base and/or mattress, check the correspondence of the measurements with the standard ones in the price list.



This symbol shows that the product has removable upholstery. Only qualified personnel can remove the upholstery of some of our products. If this information is pertinent, it will be included in the warnings section.



This symbol shows that the product is available on request in a fire resistant version that complies with the standards BS 5852 and TB 117-2013.

The buyer is responsible for checking to make sure that the product is suitable and compliant with the requirements for the designated use and the current applicable laws and standards for the destination and use of the product.

## DATASHEET

REGISTERED DESIGN

IX.2023

Dimensions in centimeters and inches. The right to discontinue and make changes is reserved. This information is based on the latest product information available at the time of printing.

FULHAM— RODOLFO DORDONI 2015

### **FINISHES**

WOOD FINISHES

solid wood stained:

eucalyptus - graphite oak - black oak - coffee oak

### **TECHNICAL INFORMATION**

### STRUCTURE (BED AND BENCH)

## Molteni & C

In solid wood stained. Feet in non-slip plastic.

### HEADBOARD (BED)

Internal structure in Polimex (composite polyester/polyurethane material) covered with density high-resistance foam polyurethane. Light velvet cover.

# **2**—

### BED SURROUND (LOW AND HIGH BED SURROUND)

Metal frame with polyurethane foam padding. Light velvet cover.

### SEAT (BENCH)

Internal structure is a solid firwood (Picea abies) frame and chipboard, with elastic straps. Padding in variable density high-resistance foam polyurethane. Light velvet cover.

### REMOVABLE OUTER COVERS

(See attached card, specific for each cover).

### SLATTED BASE SUPPORT (HIGH BED SURROUND VERSION)

Metal with soft PVC cover.



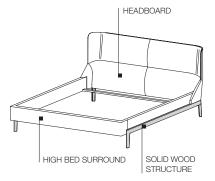


AVAILABLE IN FIRE-RESISTANT VERSION TB117 AND BS5852

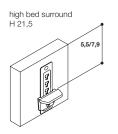


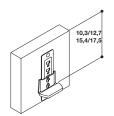












### DATASHEET

REGISTERED DESIGN

IX.2023

Dimensions in centimeters and inches. The right to discontinue and make changes is reserved. This information is based on the latest product information available at the time of printing.

Molteni & C

3-

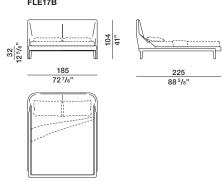
4

### **DIMENSIONS**

- ▶ Slatted bases with electric movement cannot be used.
- ▶ Depth of 210 cm (82 3/4") (inner measurement) is also available on FLE16 FLE17 FLE18 -FLE20.

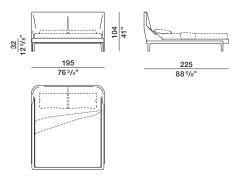
### INNER DIMENSIONS **OUTER DIMENSIONS** Р D / D1 L1 P2 L D / D1 Snace for Snace for Width Width Length Length insertion of the insertion of the 200 78 3/4" standard model \* 225 88 5/8" standard model \* FLE16B-16A **160** 63' **175** 68 7/8 slatted base slatted base FLE17B-17A **170** 66 7/8" **200** 78 3/4" **185** 72 7/8" 225 88 5/8" standard model \* **7,9 / 24,1** 3 1/8" / 9 1/2" 5,5/37 FLE18B-18A **180** 70 7/8" **200** 78 3/4" 225 88 5/8" standard model \* **195** 76 3/4" 7,9 / 34,6 FLEKSB-KSA **195** 76 3/4" **205** 80 3/4" **210** 82 3/4" **230** 90 1/2" 3 1/8" / 13 5/8" 10,3 / 32,2 4" / 12 5/8" 12,7 / 29,8 5" / 11 3/4" FLE20B-20A 200 78 3/4" 200 78 3/4" **215** 84 5/8" 225 88 5/8" standard model \* \* **210** on request \* **235** on request 92 1/2" 15,4 / 27,1 6 <sup>1</sup>/8" / 10 <sup>5</sup>/8" 17,5 / 25 6 <sup>7</sup>/8" / 9 <sup>7</sup>/8" 82 3/4" bed taking a single slatted base or 2 individual slatted bases lower bedframe FLE16B FLE17B 104 104

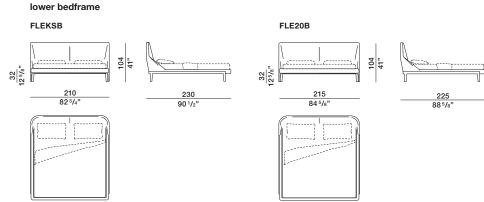
# H 21 H 8 <sup>1</sup>/4° 68<sup>7</sup>/8



### lower bedframe

### FLE18B





## DATASHEET

REGISTERED DESIGN

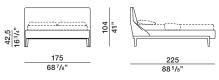
IX.2023

### **DIMENSIONS**

bed taking a single slatted base or 2 individual slatted bases

### higher bedframe

### FLE16A



104 225 88 <sup>5</sup>/8"

FLE17A

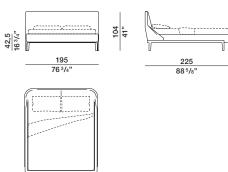
# Molteni & C







### FLE18A

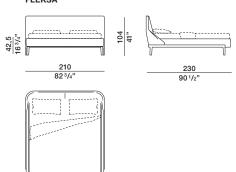




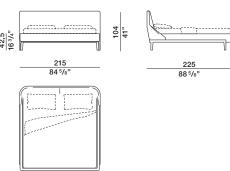
### higher bedframe

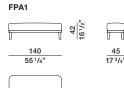
## FLEKSA

bench



### FLE20A





DATASHEET

REGISTERED DESIGN

IX.2023